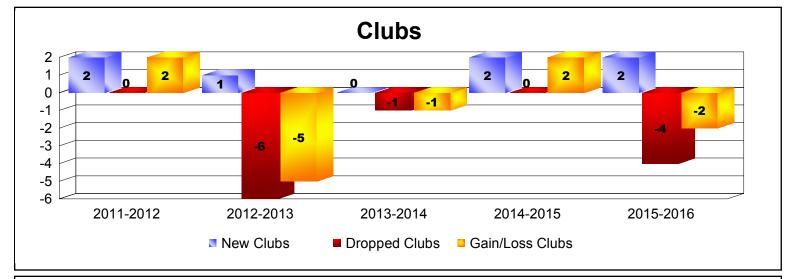
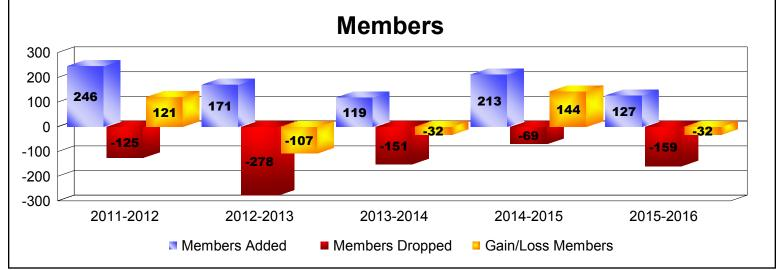
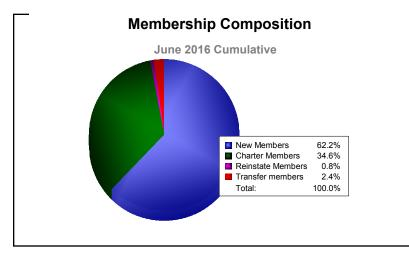
District R 2

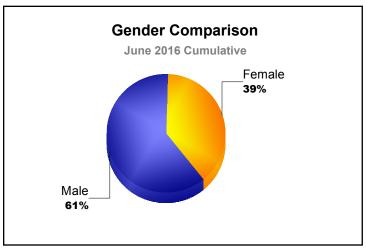
As of June 2016 Cumulative

Year	New Clubs	Dropped Clubs	Gain/ Loss Clubs	New Members	Charter Members	Reinstate Members	Transfer Members	Total Member Added	Total Members Dropped	Gain/ Loss Members
2011-2012	2	0	2	108	41	97	0	246	-125	121
2012-2013	1	-6	-5	73	25	71	2	171	-278	-107
2013-2014	0	-1	-1	69	13	37	0	119	-151	-32
2014-2015	2	0	2	157	53	2	1	213	-69	144
2015-2016	2	-4	-2	79	44	1	3	127	-159	-32
Average	1	-2	-1	97	35	42	1	175	-156	19









MBR0065 Page 1 of 1 9/15/2016 10:46:45AM